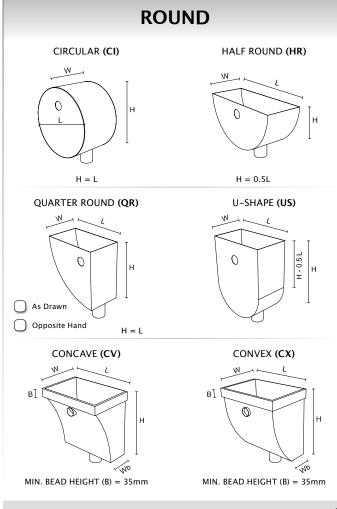
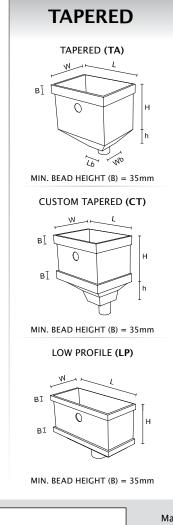
## **Rainhead Specification Sheet**

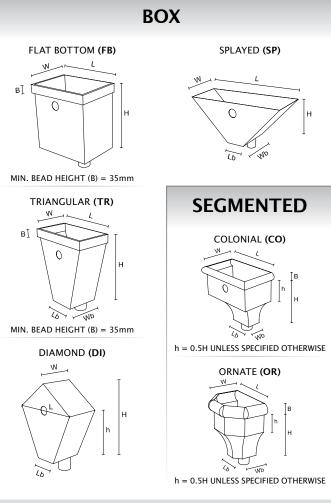
MUST BE COMPLETED AND ATTACHED TO JOB CARD FOR EVERY RAINHEAD ORDERED (ALL RAINHEADS ARE SHOWN WITH A FLAT BACK)

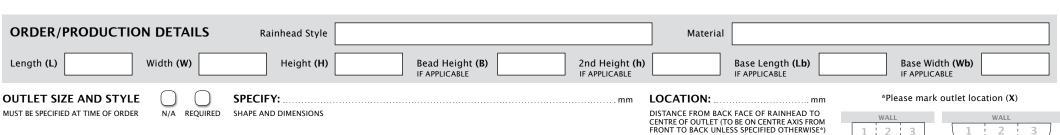












MUST BE SPECIFIED AT TIME OF ORDER

**OVERFLOW SIZE AND STYLE** 

N/A REQUIRED

SHAPE AND DIMENSIONS

SHAPE, DIMENSIONS AND EXTENSION EXTENSION = 50mm UNLESS SPECIFIED LOCATION:

DISTANCE FROM TOP OF RAINHEAD TO CENTRE OF OVERFLOW (TO BE ON CENTRE AXIS FROM TOP TO BOTTOM UNLESS SPECIFIED OTHERWISE)

| WALL |   |   | WALL |   |   |
|------|---|---|------|---|---|
| 1    | 2 | 3 | 1    | 2 | 3 |
| 4    | 5 | 6 |      | 4 |   |
| 7    | 8 | 9 |      | 5 |   |